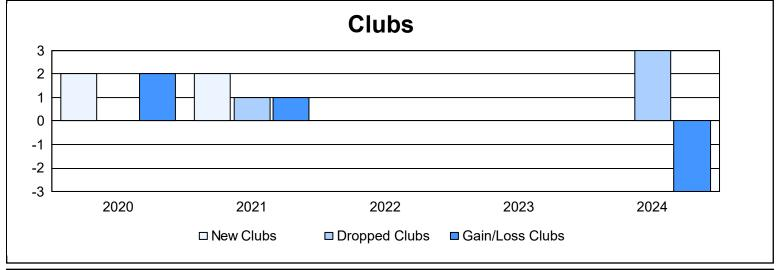
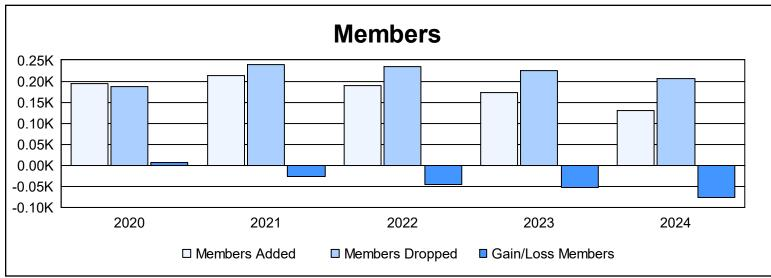
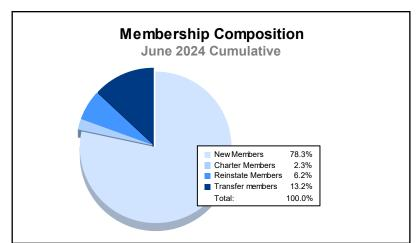
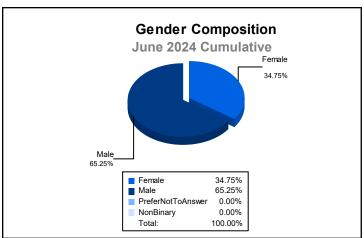
District 201N1 As of June 2024 Cumulative

Year	New Clubs	Dropped Clubs	Gain/ Loss Clubs	New Members	Charter Members	Reinstate Members	Transfer Members	Total Member Added	Total Members Dropped	Gain/ Loss Members
2019-2020	2	0	2	123	57	5	8	193	187	6
2020-2021	2	1	1	125	66	2	20	213	240	-27
2021-2022	0	0	0	156	7	9	17	189	235	-46
2022-2023	0	0	0	125	5	7	35	172	226	-54
2023-2024	0	3	-3	101	3	8	17	129	206	-77
Average	1	1	0	126	28	6	19	179	219	-40









MBR0065 Page 2 of 2 8/14/2024 5:22:53PM